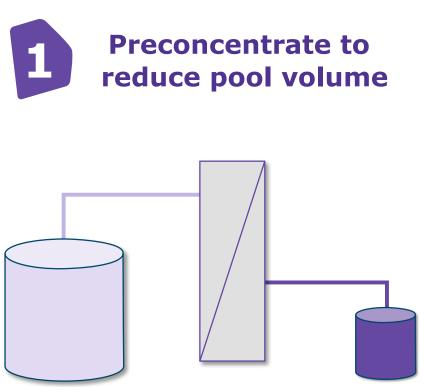
Intensified mAb polishing: linking single-pass tangential flow filtration with anion exchange chromatography

Introduction

Process intensification is an approach to improve operational throughput by running a manufacturing process or unit operation differently. In mAb purification, intensified processing can remove bottlenecks created by high bioreactor titers, increase manufacturing flexibility for multi-product facilities, and reduce cost of goods while increasing the focus on product quality.

This work focuses on intensifying the anion exchange (AEX) mAb polishing step. AEX polishing is commonly used to provide clearance of host cell protein (HCP) and virus impurities. The mAb polishing step can be intensified by pre-concentrating the AEX feed material using Single-Pass Tangential Flow Filtration (SPTFF). This preconcentration enhances AEX operation in two ways:

The benefits of concentration prior to AEX polishing



Easier pH/conductivity adjustment The SPTFF membrane permeates salt while retaining protein, thus reducing adjustment buffer volumes.

Improve facility fit

Reduce tank size by concentrating feed. **Reduce AEX load time**

Less volume to load onto AEX column.

Preconcentrate to improve HCP clearance HCP Adsorption Isotherm 0 \checkmark Concentrate C to boost Q

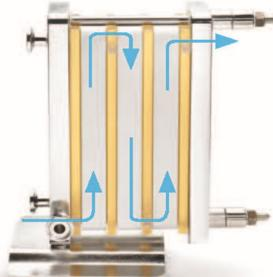
ng HCP/mL solution

Improve isotherm conditions HCP concentrations in AEX feed are low, so binding falls within linear portion of isotherm (

By preconcentrating to boost C_r the binding capacity Q is also increased, as dictated by the isotherm (A)

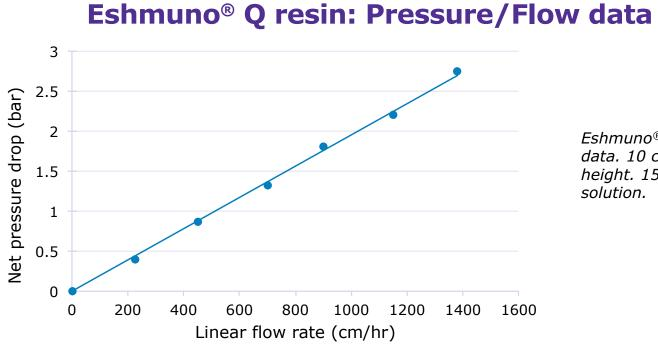
A new application linking two existing products: SPTFF with Pellicon[®] cassettes and Eshmuno[®] Q resin

SPTFF allows for product concentration without the need for recirculation. To reach conversion targets in a single pass, residence time in the filter feed channel is extended by increasing the number of filter sections, or by decreasing the feed flux $(L/min/m^2, or LMM)$. Existing Pellicon[®] cassettes and hardware are used for SPTFF operation.



SPTFF assembly of Pellicon® cassettes at benchscale. Each of the three filter sections contains 0.11 m² membrane area.

Eshmuno[®] Q anion exchange resin features an 85 µm average particle size, which provides excellent pressure/flow properties. Typical Eshmuno[®] Q resin conductivity for flowthrough mAb polishing is less than 10 mS/cm.



Eshmuno® Q resin pressure/flow data. 10 cm ID, 20 cm bed height. 150 mM NaCl

Here, we present a case study with experimental and cost analysis data to support the use of intensified polishing with SPTFF and Eshmuno[®] Q anion exchange resin.

Corresponding Author: thomas.elich@emdmillipore.com

MilliporeSigma, Eshmuno, Pellicon, and Ultracel are trademarks of Merck KGaA, Darmstadt, Germany. All other trademarks are the property of their respective owners ©2017 EMD Millipore Corporation. All rights reserved. Lit. No. PS1282EN00 Ver. 1.0 07/2017

Methods and Results

SPTFF concentration with Pellicon® cassettes

mAb A (pI 8.3) was previously purified by both protein A and cation exchange (CEX) chromatography. The CEX elution pool contained 11 g/L mAb A and approximately 600 ppm HCP. This material was concentrated using a three-section SPTFF setup, where each section contained an 88 cm² Pellicon[®] 3 C-Screen cassette with 30 kD Ultracel[®] membrane. This SPTFF set up was operated at 6 different feed fluxes, from 0.2 to 1.5 LMM. The retentate mAb and HCP concentrations are shown in data set 1.

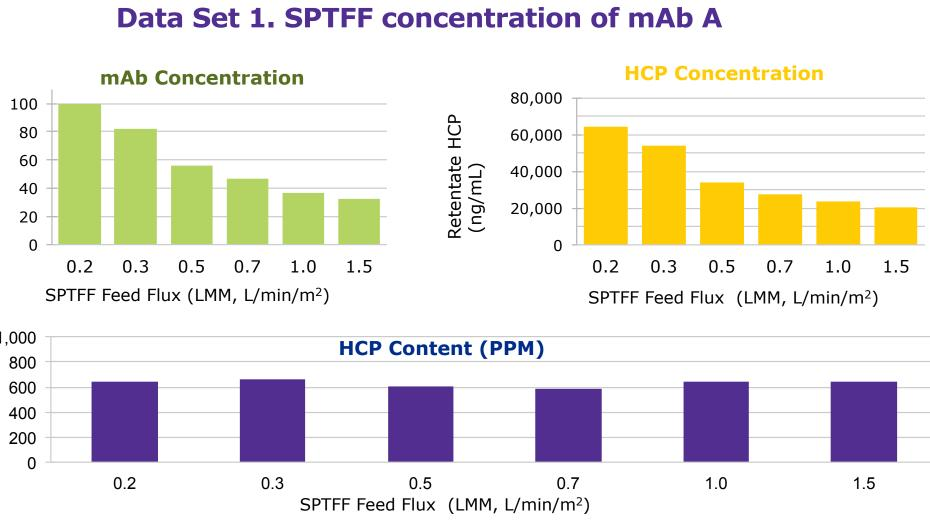
5 35 Zd 30 <u>25</u>

• Unconcentrated control (11 g/L): 10 ppm endpoint at 150 g/L load. loading: 82 g/L condition reaches 10 ppm at 600 g/L load (4x improvement). flowthrough pool for improved product quality.

• Increasing concentration results in more shallow breakthrough and increased • Shallow breakthrough curve can be utilized to reduce HCP content in • 99 g/L condition shows 10 ppm breakthrough at 200 g/L load; likely due to mAb-HCP interactions for this molecule.

Effect of feed concentration on Eshmuno[®] Q resin productivity

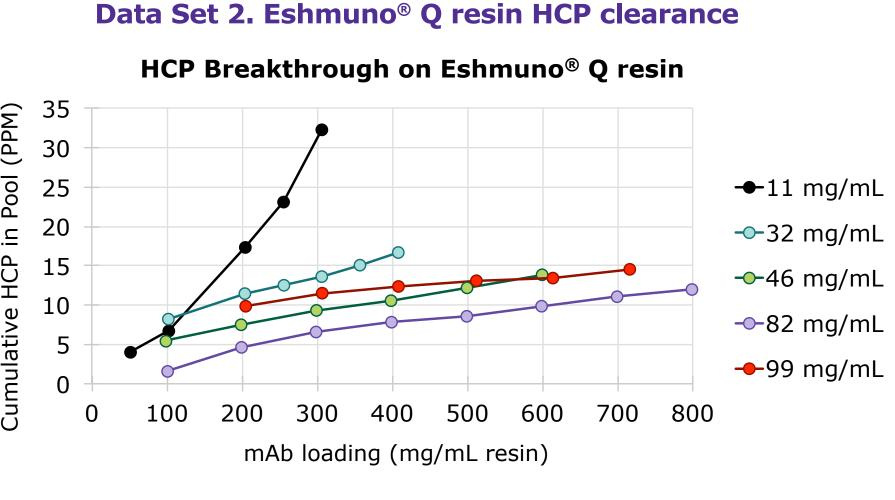
Boosting the mass loading on Eshmuno[®] Q improves resin productivity, since less resin volume is required to polish a given mass of mAb.



• Higher retentate concentration achieved at lower feed flux • HCP does not permeate the 30 kD membrane

Effect of feed concentration on Eshmuno[®] Q resin **HCP clearance**

In addition to a control sample (unconcentrated CEX eluate), SPTFF material concentrated at several different feed fluxes were evaluated for HCP clearance on Eshmuno[®] Q resin. Column chromatography experiments were conducted at 200 µL RoboColumn[®] scale; all conditions evaluated at pH 8.4, 5.5 mS/cm. HCP breakthrough data is shown in data set 2.



Productivity $(g/L/hr) = \frac{1}{V_{Resin} x t_{cycle}}$

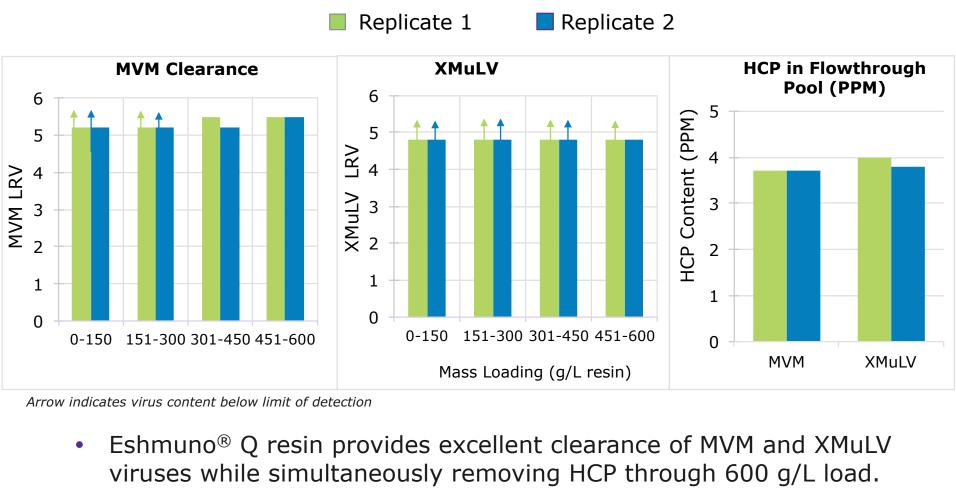
In batch applications, additional productivity gains can be made by taking advantage of reduced load times provided by feed volume reduction. This reduces overall cycle time, further boosting resin productivity. Using data set 2 to calculate productivity, a 5x productivity improvement is achieved for the 82 g/L feed condition.

Eshmuno[®] Q viral clearance at increased loading

Eshmuno[®] Q resin is proven to provide excellent viral clearance at mass loadings between 100-300 g/L resin. Given the increased mass loadings that can be achieved by incorporating preconcentration for intensified polishing, it is important to verify that viral clearance is maintained through 600 g/L load.

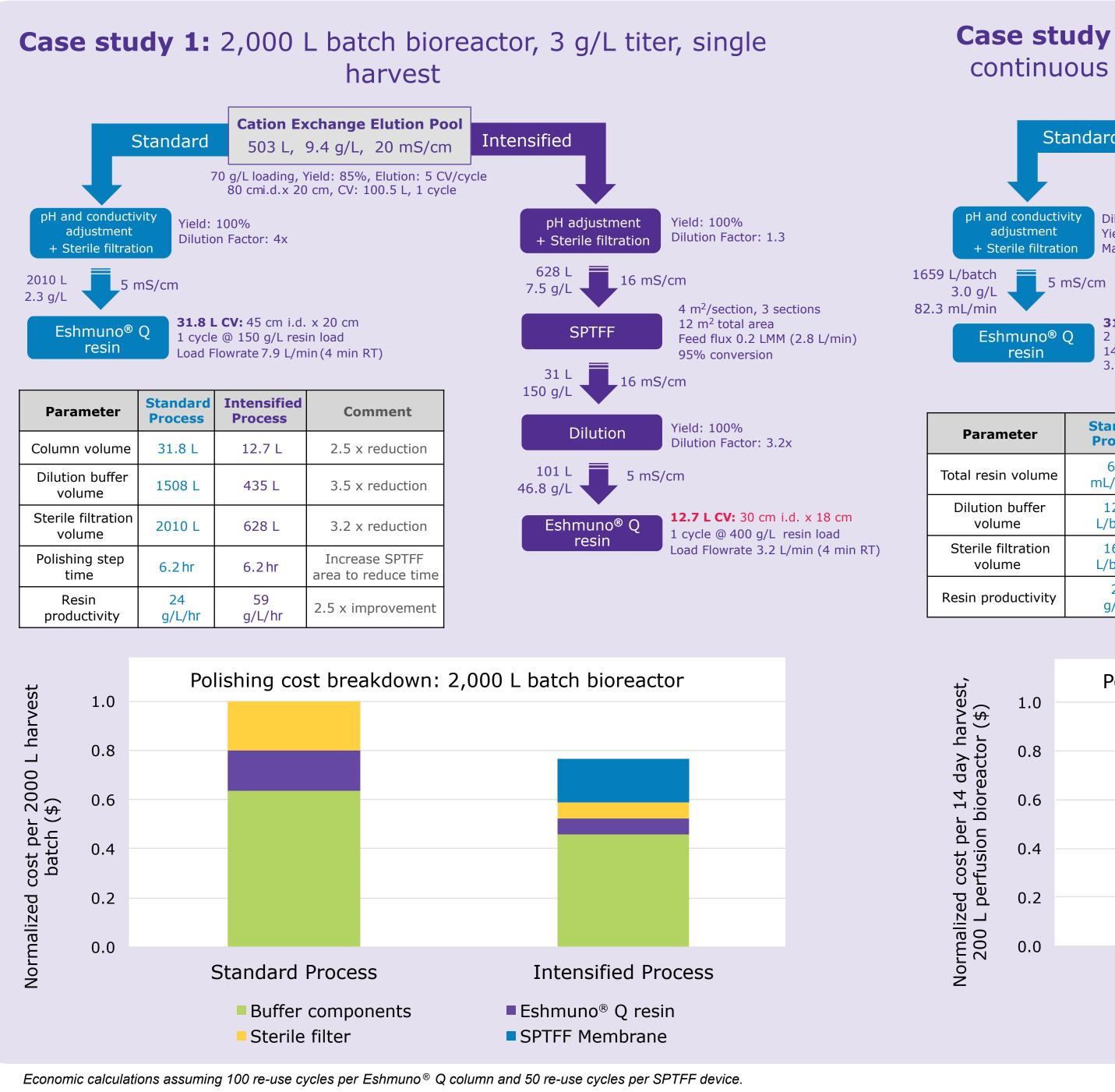
An 80 g/L solution of mAb A was prepared by SPTFF. MVM and XMuLV viruses were spiked into separate pools of the mAb solution. Virus spiked material was loaded onto Eshmuno[®] Q resin packed in 1 mL column volume. Experiments conducted at pH 8.4, 5.5 mS/ cm. Fractions were collected in 150 g/L load intervals and assayed for virus and HCP content.

Data Set 3. Viral clearance at increased mass loading



Economic Analysis

Two economic case studies compare the use of standard polishing and intensified polishing processes. In each case, the intensified polishing approach provides significant savings in resin, buffer, and sterile filtration, leading to an overall reduction in cost. Additionally, the reduced process volumes achieved by SPTFF concentration and minimal dilution improve facility fit by reducing tank volumes and pump requirements.



Thomas Elich, MilliporeSigma, Billerica, MA USA Herb Lutz, MilliporeSigma, Billerica, MA USA Elizabeth Goodrich, MilliporeSigma, Billerica, MA USA Ushma Mehta, MilliporeSigma, Billerica, MA USA

Summary

Intensified polishing: A new application which links SPTFF using Pellicon[®] cassettes and Eshmuno[®] Q anion exchange resin

and viral clearance.

Ideal for next generation continuous process applications

Improve process economics

- Reductions in tank size and pump requirements improve facility economics.



• Improve isotherm binding conditions by pre-concentrating feed.

• 4x improvement in Eshmuno[®] Q resin mass loading while maintaining HCP

• Concentrate mAb product without recirculation tanks.

Reduce volume requirements for pH/conductivity adjustment.

Reduce process tank volumes.

• Boost Eshmuno[®] Q resin productivity: increase mass load, decrease cycle time. • Low SPTFF cost provides significant savings in resin, buffer, and sterile filtration.

	70 g/L loadin	9 g/L, 20 mS/c	Intensified	
Elution: 5 CV/cycle ation Factor: 4x d: 100% ss flow: 14.7 g/hr 3 mL CV: 4.4 cm i.d x 20.6 cm olumn rotation 0 g/L resin load s min load residence time (3 hour load step)			pH and conductivity adjustment + Sterile filtration 829 L/batch 10 mS/cm	
			6.0 g/L SPTFF 0.11 m ² /section, 3 sections. 0.33 m ² total area Feed flux 0.1 LMM. 95% conversion. 42 L/batch 119.0 g/L 10 mS/cm	
ndard cess	Intensified Process	Comment	Inline dilution Mass flow rate: 14.7 g/r	
25 Datch	145 mL/batch	4.3 x reduction	83 L/batch 59.5 g/L 5 mS/cm	
44 atch	548 L/batch	2.3 x reduction	4.1 mL/min Eshmuno [®] Q 36.2 mL CV: 1.6 cm i.d x 18 cm 2 column rotation 400 c (l regin load	
59 atch	829 L/batch	2.0 x reduction	resin 8.8 min load residence time (1 hour load)	
4 _/hr	101 g/L/hr	4.3 x improvement		
			00 L perfusion bioreactor	

Standard Process

Buffer components Sterile Filter

Intensified Process Eshmuno[®] Q resin SPTFF membrane